

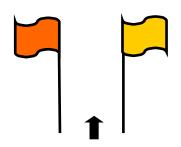
## YOUNG HORSE, PONY, DONKEY, MULE Class (6months to 2 years old) THIS COURSE IS FOR EQUINES WHO ARE UNABLE TO ENTER THE REGULAR COURSES, HE CANNOT COMPETE IN BOTH

January 2025

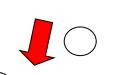
Obstacles each marked out of 10

THE JUDGE MUST HEAR THE REAL SOUND! DO NOT INCLUDE MUSIC OR A VOCAL COMMENTARY REMEMBER SAFETY FIRST! CLOSING DATE MIDNIGHT ON 31st January 2025 WHEN YOUR ENTRY IS RECEIVED SAFELY BY THE CLUB OFFICE YOU WILL BE SENT A UNIQUE ENTRY CODE. IF YOU DO NOT RECEIVE THIS CODE PLEASE CONTACT THE CLUB BY EMAIL YOUR ENTRY IS NOT VALID WITHOUT THIS CODE. You may use a headcollar/ halter and leadrope, neck rope or work at liberty PLUT DEMEMBER. We would be seen a lead of the second of t

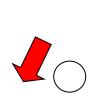
**BUT** REMEMBER you must keep your lead rope loose (if used) and keep moving forward between obstacles with no circling. If you do have a tight lead rope, stop or circle BETWEEN obstacles you will lose a mark from the next obstacle's score.



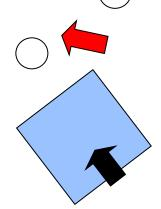
**3.** Narrow flags. Create a narrow gap with two flags. The top of the flags must be higher than the horse's ears. It should look and feel like a squeeze. Lead your horse through safely.



**4.** Weave. Horse <u>and</u> handler to weave at walk through five cones together.








**2. Tarpaulin.** Horse and handler to walk over tarpaulin <u>together</u>.

**5. Ball.** Walk 3m (10ft) with your horse, handler kicking a ball in front of him. Maintain loose lead rope throughout. Does not need to be in a straight line. Ball can be any size.





FINISH

**1.** Curtain. Handler to pass through curtain with horse safely at walk.

**START**