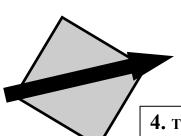


WALKING ONLY Gold Liberty Trophy November 2024

You may choose to enter at any level each month. There is no promotion system in place. You cannot use any equipment on your horse at this level..

THE JUDGE MUST HEAR THE REAL SOUND! DO NOT INCLUDE MUSIC OR A VOCAL COMMENTARY REMEMBER SAFETY FIRST! CLOSING DATE MIDNIGHT ON 30th November 2024 WHEN YOUR ENTRY IS RECEIVED SAFELY BY THE CLUB OFFICE YOU WILL BE SENT A UNIQUE ENTRY CODE. IF YOU DO NOT RECEIVE THIS CODE PLEASE CONTACT THE CLUB BY EMAIL YOUR ENTRY IS NOT VALID WITHOUT THIS

CODE.REMEMBER you must keep moving forward between obstacles with no circling. If you do stop or circle BETWEEN obstacles you will lose a mark from the next obstacle's score.

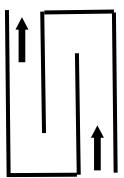


5. Pole. Horse to walk over pole with all four feet and halt for a count of five, then back up over pole with all feet without touching it, then walk on over pole. Handler remains standing still throughout this whole obstacle from start to finish.

6. Wheelbarrow. Handler to push a wheelbarrow. pushchair, stroller, pram, any wheeled vehicle in a figure of eight shape while safely leading horse.

4. Tarpaulin. Walk horse across the tarpaulin from corner to corner. Horse must walk over the corners. Handler is directly in front of horse facing direction of travel and not looking back. Handler must also walk over the corners.



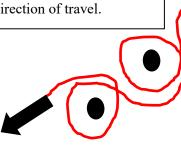


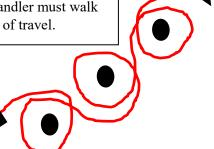
3. S bend. Build this carefully. Refer to handbook for sizing and see arrows on this diagram. Horse to walk through S bend without touching or stepping over poles. Handler is at star throughout keeping feet STILL.

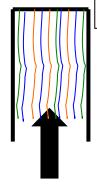
7. Noodle walk. Guide your horse safely through ten noodles at walk. See Handbook for construction help. Make sure noodles are at horse's chest height.



markers in a row, horse walk around them following the red line handler must walk in front facing direction of travel. **2.** Pole. Place a pole on the ground. Horse to walk to the end of the pole without walking over it first then he







1. Curtain. Horse to walk through the curtain followed by handler.

sidepasses along the pole (the pole will be under his belly) until he is clear of the pole. Then walks on. Horse must not touch pole at any time.

START

9. Send. Handler stands at star with horse beside him and THEN sends horse to stand hind feet in hoop. Front feet may go through first. Feet must not touch hoop.

8. String of pearls weave. Arrange three

10. Horse must stand still for a count of five seconds then handler goes to horse and leads him out of hoop without his

