

## Junior Class November 2024 Obstacles each marked out of 10

Hello! This is a course just for you, our Junior members, so that you can compete against other people of the same age. Read through the course carefully and build the obstacles as close as you can to the plan, you may need help for this. Keep yourself safe.

close as you can to the plan, you may need help for this. Keep yourself safe.
You can ask someone to read out the course as you go round it with your pony so you don't need to remember which order to do it. Someone can walk along with you in case you need help as well.

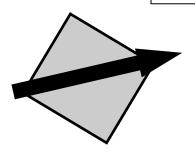
REMEMBER to keep a smile in that lead rope because a tight lead rope just looks grumpy! We want your pony to float along beside you not pulled like an old shopping trolley!

## Oh yes and EVERYONE gets a rosette!!

THE JUDGE MUST HEAR THE REAL SOUND! DO NOT INCLUDE MUSIC OR A VOCAL COMMENTARY REMEMBER SAFETY FIRST! CLOSING DATE MIDNIGHT ON

30th November 2024 WHEN YOUR ENTRY IS RECEIVED SAFELY BY THE CLUB OFFICE YOU WILL BE SENT A UNIQUE ENTRY CODE. IF YOU DO NOT RECEIVE THIS CODE PLEASE CONTACT THE CLUB BY EMAIL YOUR ENTRY IS NOT VALID WITHOUT THIS CODE.

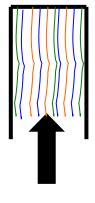
**3.** Pole. Pony to walk over pole with front feet, halt then back up over pole without touching it with his feet, then walk on over pole.



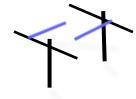
**4.** Wheelbarrow. Handler to push a wheelbarrow, pushchair, stroller, pram, any wheeled vehicle in front of him while safely leading his pony for 3 m (10ft).

**2. Tarpaulin**. Walk pony across the tarpaulin from corner to corner. Pony must walk over the **corners**. Handler can be anywhere.





1. Curtain. Pony and handler to walk through the curtain safely



**5. Noodle walk.** Guide your pony safely through two noodles. See Handbook for construction help. Make sure noodles are at pony's chest height.

**START** 

**FINISH**